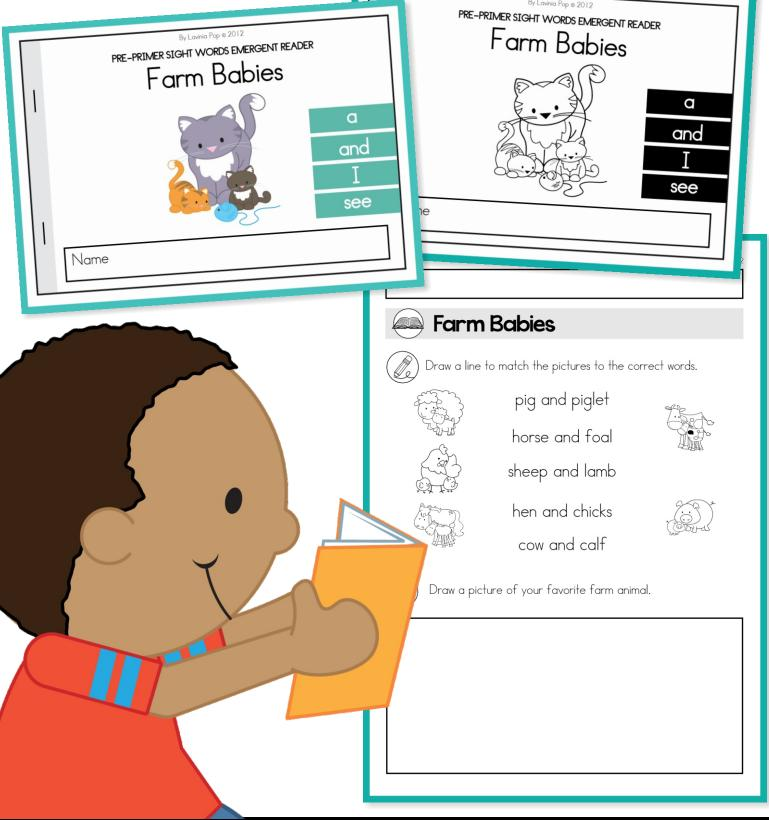
# **BREADING Comprehension**



#### Lavinia Pop

Thank you for downloading this product; I hope you will enjoy using it and that it will be a valuable resource for you! I value your feedback, so please don't hesitate to contact me if you have any concerns whatsoever as I will endeavour to address them. And if you like what I've done, please let me know by leaving feedback at my online store :)



#### avinia@kinder-resources.com

**ILLUSTRATIONS** Kari Bolt, Little Red, Dancing Crayon Designs, Whimsy Clips, Hidesy's Clipart, Ramona Majdis, Zip-a-Dee-doo-dah-Designs, Bunny on a Cloud

www.teacherspayteachers.com/Store/Kari-Bolt www.teacherspayteachers.com/Store/Littlered www.dancingcrayon.com www.teacherspayteachers.com/Store/Whimsy-Clips www.teacherspayteachers.com/Store/Hidesys-Clipart www.teacherspayteachers.com/Store/Ramona-Majdis www.teacherspayteachers.com/Store/Zip-a-dee-doo-dah-Designs www.teacherspayteachers.com/Store/Bunny-On-A-Cloud

> FONTS www.schoolfonts.com.au www.teacherspayteachers.com/Store/Kimberly-Geswein-Fonts www.teacherspayteachers.com/Store/Ramonam-Graphics

**PRINTING TIP** This resource has been designed for printing on A4-sized paper. If you are printing on a different size, select "shrink to printable area" or "print to fit page" (or a similar option) in order for the contents of this unit to print correctly.

Copyright © 2012 by Lavinia Pop - All rights reserved by author.

Purchase of this item entitles the purchaser the right to reproduce the pages for personal and classroom use. Duplication for other classes, an entire school or commercial purposes is strictly prohibited without written permission from the author. Minor editing is permitted only for personal use, however the document remains under copyright even when edited. Posting this item in whole or in part on the Internet in any form is strictly prohibited and is a violation of the Digital Millennium Copyright Act (DMCA).

Please be fair and don't share! If you are not the original purchaser of this file, please visit my store to purchase a copy. Kinder-Resources.com











Kinder-Resources.com/blog

facebook.com/inmyworldlaviniapop

instagram.com/inmyworld laviniapop

### Introduction

#### About this book

The booklets in this packet are best suited for use with students in Kindergarten (Prep) and Grade 1. You will find 20 pre-primer sight word emergent readers, in both color and black and white, as well as 20 response sheets designed to help emergent readers build early comprehension skills.

#### **Directions for use**

Print/photocopy the readers using the duplex feature on your device. Cut each reader in half, horizontally, stack them in order and staple on the left side where indicated.

These readers and comprehension sheets can be used while working with the entire class, in small groups, or one-on-one with individual children. They can also be assigned as homework for additional practice to reinforce words learnt in the classroom.

HappyTeaching:)


### Words included:


1. a 2. and 3. I 4. see	
5. can 6. me 7. the 8. you	
9. is 10. it 11. like 12. my	
13. at 14. down 15. go 16. up	
17. come 18. here 19. in 20. said	

22.	big play run to
26. 27.	find for look we
30. 31.	are make need where
34. 35.	funny jump not that
38. 39.	away help went with


### **Books included:**

- 1. Out the Window
- 2. Farm Babies
- 3. Can you see me?
- 4. I can go...
- 5. It is like my...
- 6. What is in the box?
- 7. At the Zoo
- 8. Night and Day
- 9. Farm Party
- 10. Winter Play
- 11. Big Top
- 12. Animals at the Zoo
- 13. Can you find...?
- 14. Christmas Traditions
- 15. The Birdhouse
- 16. Fruit Salad
- 17. Jump!
- 18. Funny Animals
- 19. Helpful Spider
- 20. Fishing Trip






I see a horse and a foal.




#### I see a cow and a calf.






I see a hen and chicks.




#### I see a sheep and a lamb. 2



I see a dog and puppies.





#### Farm Babies



Draw a line to match the pictures to the correct words.








pig and piglet

horse and foal

sheep and lamb

hen and chicks


cow and calf









Draw a picture of your favorite farm animal.









"Come in," said Horse.



"Come in," said Horse.








#### Farm Party



Write a number beside each animal to show the order of arrival. Draw a line to match them to the chair they each sat on.













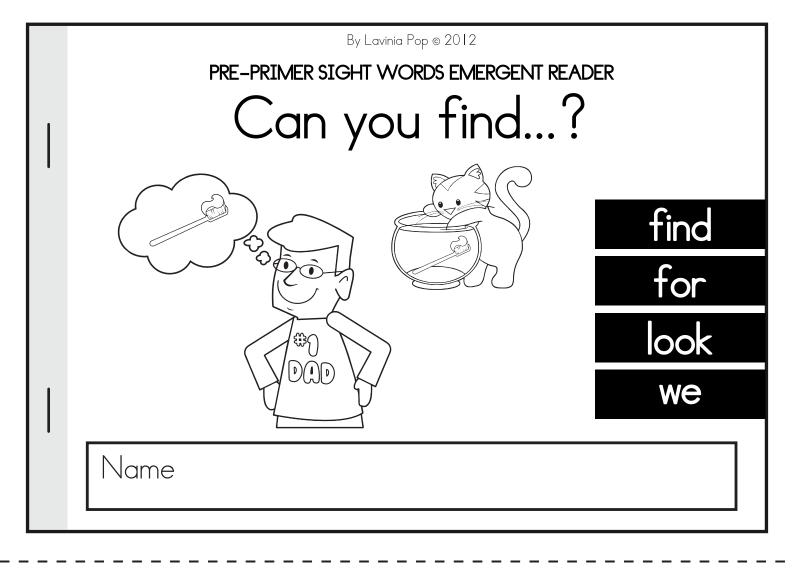
Who said, "Come in" ?




O the horse



Draw a picture of your favorite place to sit.




"We will look for it," said Dan and Jan.


Ч



## "Can you find my tie?"




"Can you find my toothbrush?"




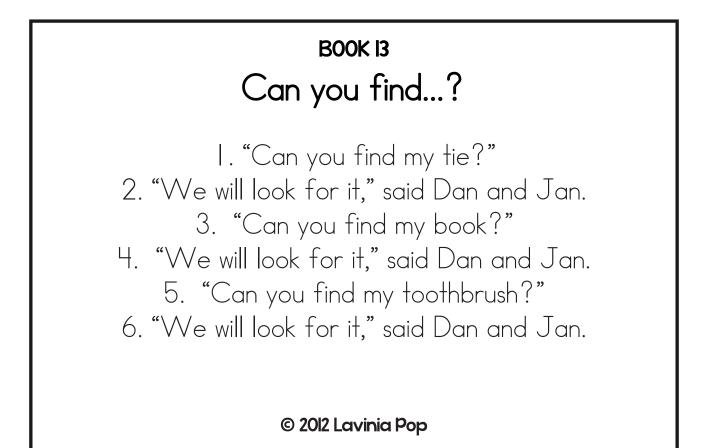
"We will look for it," said Dan and Jan.

2



"We will look for it," said Dan and Jan.






#### Can you find...?



Draw a line to match the items to their hiding place.













#### Who helped dad look for his lost things?



Dan and Sam

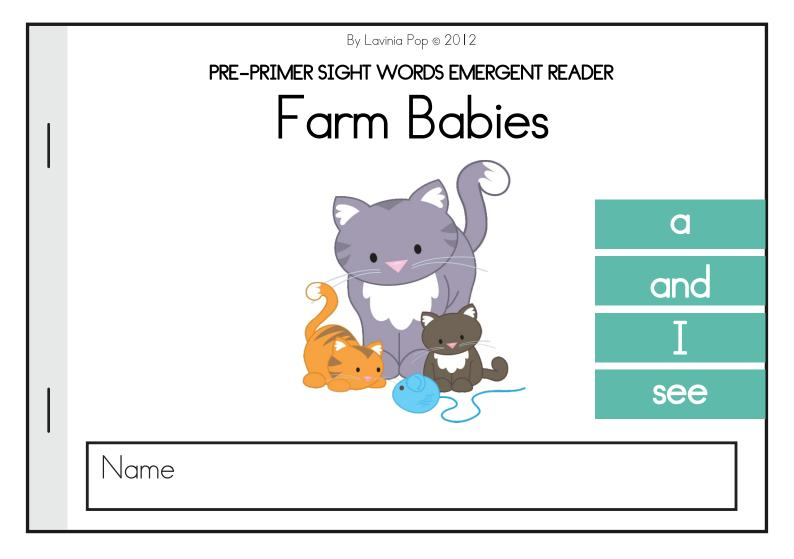
) Dan and Jan



Draw a picture of a time when you could not find something.




# Colored Booklets






I see a horse and a foal.




I see a hen and chicks.

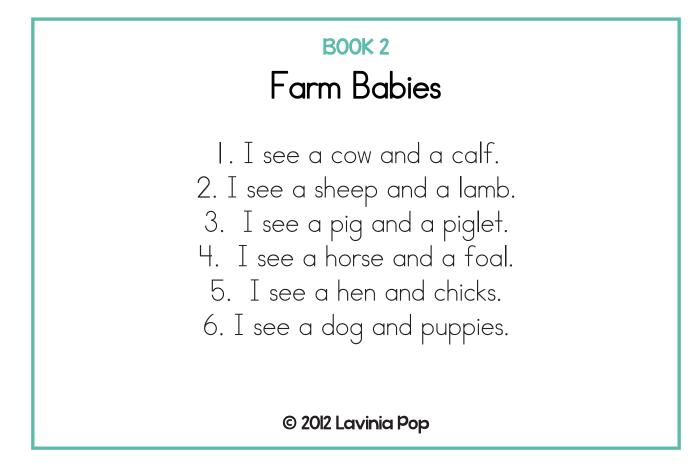


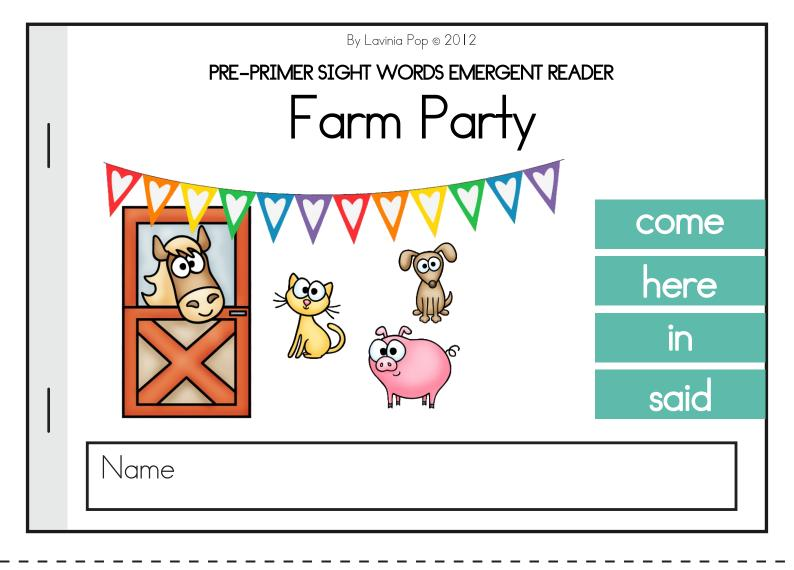
### I see a sheep and a lamb.




I see a dog and puppies.













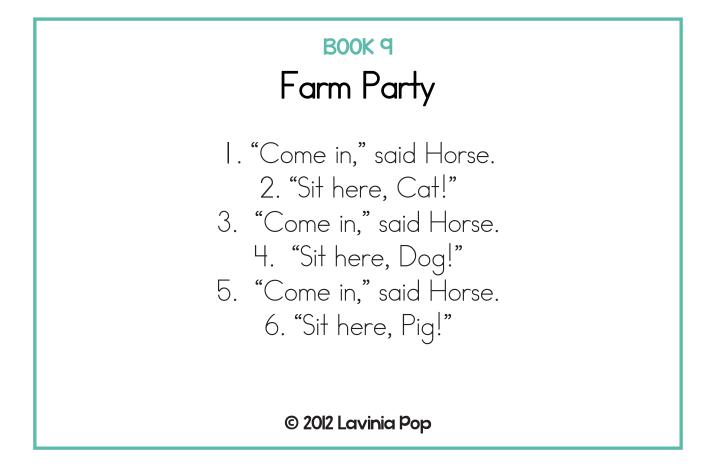
### "Come in," said Horse.

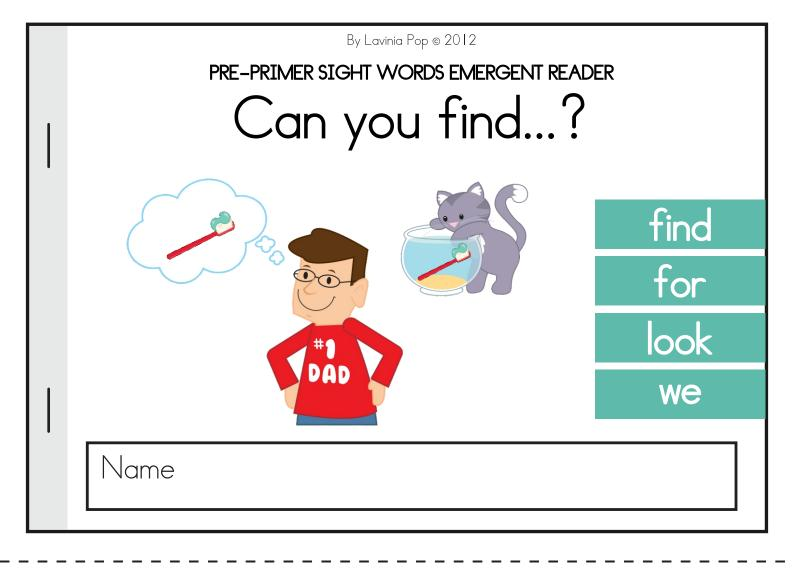


"Come in," said Horse.











"We will look for it," said Dan and Jan.



"Can you find my toothbrush?"



### "We will look for it," said Dan and Jan.



"We will look for it," said Dan and Jan.



