
back to school PRE-WRITING SKILLS

16 gluing & cutting pages for Kindergarten



Lavinia Pop

Thank you for downloading this product; I hope you will enjoy using it and that it will be a valuable resource for you! I value your feedback, so please don't hesitate to contact me if you have any concerns whatsoever as I will endeavour to address them. And if you like what I've done, please let me know by leaving feedback at my online store:)

lavinia@kinder-resources.com

ILLUSTRATIONS Kari Bolt, Little Red, Hidesy's Clipart, Dancing Crayon Designs, Whimsy Clips, Educlips Clip Art, Ramona Majdis, Zip-a-Dee-doo-dah-Designs, Bunny on a Cloud, Krista Wallden - Creative Clips, Creating4 the Classroom, Rainbow Sprinkle Studio - Sasha Mitten, First Class Clipart, Erin Colleen Design

teacherspayteachers.com/Store/Kari-Bolt teacherspayteachers.com/Store/Littlered teacherspayteachers.com/Store/Hidesys-Clipart dancingcrayon.com teacherspayteachers.com/Store/Whimsy-Clips teacherspayteachers.com/Store/Educlips

teacherspayteachers.com/Store/Ramona-Majdis teacherspayteachers.com/Store/Zip-a-dee-doo-dah-Designs teacherspayteachers.com/Store/Bunny-On-A-Cloud teacherspayteachers.com/Store/Krista-Wallden-Creative-Clips

teacherspayteachers.com/Store/Creating4-The-Classroom teacherspayteachers.com/Store/Rainbow-Sprinkle-Studio-Sasha-Mitten teacherspayteachers.com/Store/First-Class-Clipart teacherspayteachers.com/Store/Erin-Colleen-Design

This packet contains Images used under license from Shutterstock.com

FONTS schoolfonts.com.au teacherspayteachers.com/Store/Kimberly-Geswein-Fonts teacherspayteachers.com/Store/Ramonam-Graphics

PRINTING TIP This resource has been designed for printing on A4-sized paper. If you are printing on a different size, select "shrink to printable area" or "print to fit page" (or a similar option) in order for the contents of this unit to print correctly.

Copyright © 2014 by Lavinia Pop - All rights reserved by author.

Purchase of this item entitles the purchaser the right to reproduce the pages for personal and classroom use. Duplication for other classes, an entire school or commercial purposes is strictly prohibited without written permission from the author. Minor editing is permitted only for personal use, however the document remains under copyright even when edited. Posting this item in whole or in part on the Internet in any form is strictly prohibited and is a violation of the Digital Millennium Copyright Act (DMCA).

Please be fair and don't share! If you are not the original purchaser of this file, please visit my store to purchase a copy. Kinder-Resources.com

let's connect!









instagram.com/laviniapop_kinder_resources

Introduction

Welcome your kindergarteners back to school with our Back to School Pre-Writing Skills workbook. With 16 engaging gluing and cutting pages, this workbook is designed to enhance their fine motor skills and foundational learning in a fun and interactive way.

Contents:

- Glue Mastery (2 pages): Children squeeze small amounts of glue on dots, then sprinkle glitter or attach pre-cut paper shapes. This helps develop hand-eye coordination and precision.
- **Cutting Practice (4 pages):** Children color pictures and cut along the lines. They can fold the cut-out sections to reveal hidden pictures, adding a playful twist to their learning.
- **Shadow Match (3 pages):** Kids cut and paste pictures onto matching shadows, improving their visual discrimination abilities.
- **Upper and Lower Case Letter Sorting Cut and Paste**: Kids cut out upper and lower case letters and paste them in the correct columns, reinforcing letter recognition and sorting skills.
- Letter and Number Sorting Cut and Paste: Children cut and paste letters and numbers into the correct columns, practicing differentiation and categorization.
- **Letter and Numbers Color by Code:** Using the provided color code, kids color letters and numbers in a grid, blending creativity with learning.
- **Patterns (AB):** Children identify patterns and complete them by cutting and pasting pictures, sharpening their sequencing skills.
- What Doesn't Belong?: Children spot the odd picture out in each row, fostering critical thinking and categorization skills.
- Size: Which is Biggest?: Kids determine the largest object in each row, enhancing their understanding of size comparison.
- **Days of the Week Order:** Children cut and paste the days of the week in the correct order, learning about time sequencing.


Engage your students with these diverse and enjoyable activities that will boost their confidence and prepare them for kindergarten success!

Happy Teaching:)




Using Glue 1

Color the picture. Squeeze a dot of glue inside each circle.





Cutting Practice 1





Shadow Match 1

Cut and paste the pictures on top of their matching shadows.



