# PERSONAL & CLASSROOM WORD WALL The Consoling of the Conso



**Thank you** for downloading this product; I hope you will enjoy using it and that it will be a valuable resource for you! I value your feedback, so please don't hesitate to contact me if you have any concerns whatsoever as I will endeavour to address them. And if you like what I've done, please let me know by leaving feedback at my online store:)

Lavinia@kinder-resources.com

etsy.com/au/shop/ClipArtisan teacherspayteachers.com/Store/Muggy-Studio

**ILLUSTRATIONS** Kari Bolt, Erin Colleen Design, Little Red, Whimsy Clips, PartyHead Graphics, Ramona Majdis, Zip-a-Dee-doo-dah-Designs, Bunny on a Cloud, Krista Wallden - Creative Clips, Creating4 the Classroom, Rainbow Sprinkle Studio - Sasha Mitten, First Class Clipart, ClipArtisan, Muggy Studio

teacherspayteachers.com/Store/Kari-Bolt teacherspayteachers.com/Store/Erin-Colleen-Design teacherspayteachers.com/Store/Littlered teacherspayteachers.com/Store/Whimsy-Clips teacherspayteachers.com/StorePartyhead-Graphics teacherspayteachers.com/Store/Ramona-Majdis teacherspayteachers.com/Store/Zip-a-dee-doo-dah-Designs teacherspayteachers.com/Store/Bunny-On-A-Cloud teacherspayteachers.com/Store/Krista-Wallden-Creative-Clips teacherspayteachers.com/Store/Ramona-Mitten

This packet contains Images used under license from Shutterstock.com

**FONTS** schoolfonts.com.au teacherspayteachers.com/Store/Kimberly-Geswein-Fonts teacherspayteachers.com/Store/Ramonam-Graphics

**PRINTING TIP** This resource has been designed for printing on A4-sized paper. If you are printing on a different size, select "shrink to printable area" or "print to fit page" (or a similar option) in order for the contents of this unit to print correctly.

Copyright © 2014 by Lavinia Pop - All rights reserved by author.

teacherspayteachers.com/Store/First-Class-Clipart

Purchase of this item entitles the purchaser the right to reproduce the pages for personal and classroom use. Duplication for other classes, an entire school or commercial purposes is strictly prohibited without written permission from the author. Minor editing is permitted only for personal use, however the document remains under copyright even when edited. Posting this item in whole or in part on the Internet in any form is strictly prohibited and is a violation of the Digital Millennium Copyright Act (DMCA).

Please be fair and don't share! If you are not the original purchaser of this file, please visit my store to purchase a copy. Kinder-Resources.com

### let's connect!









instagram.com/laviniapop\_kinder\_resources

### Introduction

### About this book

This packet contains:

- a word list to go inside a student binder or inside a file-folder
- large classroom word wall cards (optional background: color or white)
- thematic word work pages
- blank pages for you to write your own words

Classroom word walls are a fantastic tool for learning new vocabulary. It is also beneficial to equip each child with a personal word list so that they can add their own words to it and keep it when the seasonal words are removed from the classroom wall. A copy of the words can also be kept in the word work or writing center.

### Directions for use

Personal word list

Print the pages included the first section of this packet, put them inside plastic sleeves and then into student binders. Alternatively, the pages can be glued into a notebook. If you would like your students to order the words alphabetically, have them cut the words and paste them accordingly into their books. Blank squares have been included so that students can add their own words.

Word work or writing center file-folder word list

Print the cover page and paste it on the front of the folder. Print the word list pages included in the first section of this packet and paste them on the middle pages of the folder. Print the Word Work Task page and glue it on the back of the folder - please note this should only be used if you intend to use the worksheets I have provided.

#### Classroom word wall cards

Print your desired set, with or without background, along with the title page. Cut out the vocabulary cards you wish to use and laminate them for durability. Display them on your classroom wall.

Happy Teaching:)

### Words included

acorn

apple

apple cider

apple pie

beans

bread

bun

cook

corn

cornucopia

cranberry juice

cranberry sauce

dinner

drumstick

eat

family

football

friends

grandparents

gravy

ham

home

oven

pan

parade

potato

pumpkin

pumpkin pie

roast turkey

stuffing

sweet potato

squash

Thanksgiving

Day

tom turkey

turkey

vegetables

autumn

fall

feast

grateful

holiday

**leftovers** 

November

thankful

tradition

agreement

America

cabin

canoe

cold

cook

corn

England

farming

fish

fishing

harvest

hunt

Mayflower

Native American

Pilgrim

Plymouth Rock

pumpkin

teepee

voyage

# Personal and writing Center Word List


Poges

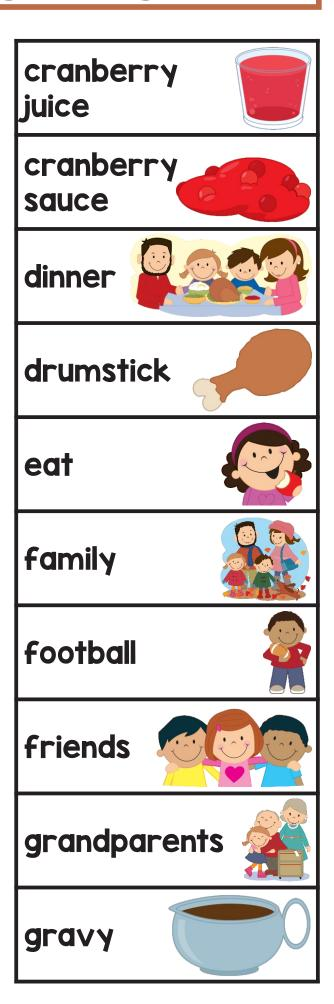
(DO NOT PRINT THIS PAGE)



## Thanksgiving


### Thanksgiving





## EASY & HARD








Write 4 words that are easy for you to read. Then write 4 words that are hard for you to read.











# beans

## bread

## bun



cook

